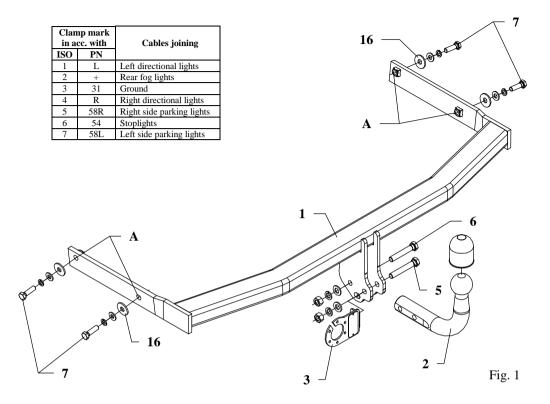
FITTING INSTRUCTION



This towing hitch is designed to assembly in following cars: MAZDA series 5, 5 doors, VAN, produced since 2005 till 02.2008, catalogue no. M51 and is prepared to tow trailers max total weight 1600 kg and max vertical load 75 kg.

Torque settings for nuts and bolts (8,8):

M 8 - 25 Nm

M 10 - 55 Nm

M 12 - 85 Nm

M 14 - 135 Nm

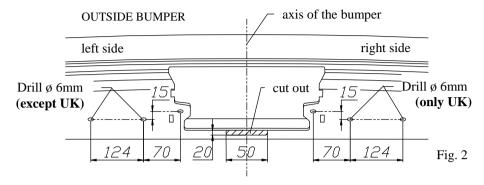
From manufacturer

Thank you for buying our product. Their reliability has been confirmed in many tests. Reliability of towing hitch depends also on correct assembly and right operation. For this reasons we kindly ask to read carefully this instruction and apply to hints.

The towing hitch should be install in points described by a car producer.

The instruction of the assembly

1. Disassemble a rear bumper together with its metal fulfillment (fulfillment will not be used any more).



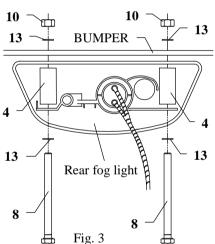
- 2. From a bumper disassemble unit of rear fog light with framing.
- 3. In a bumper drill holes Ø 6mm for fog light mounting and saw its fragments according to figure 2.
- 4. Assemble rear fog light as shown in figure 3 using sleeves (pos. 4) and bolts M5x60mm (pos. 8) from towing hitch accessories.
- 5. Slip the main bar of the towing hitch (pos. 1) to chassis frame and fix it in points A using bolts M10x35mm (pos. 7) as shown on the figure 1. Use washers (pos. 16).
- 6. Tighten all bolts according to the torque shown in the table.
- 7. Reassemble a bumper.
- 8. Fix tow-ball (pos. 2) with socket plate (pos. 3) using bolts M12x75mm (pos. 5) and M12x70mm (pos. 6) from accessories.
- 9. Connect electric wires of 7-poles socket according to the instruction of the car. (Recommend to make at authorized service station).
- 10. Complete paint layer damaged during installation.

NOTE

After install the towing hitch you should get adequate note in registration book (at authorised service station). The car should be equipped with:

- Indicators
- Tow mirrors

After 1000km of exploitation check all bolts and nuts. The ball of towing hitch must be always kept clear and conserve with a grease.



Towing hitch accessories:

Towing intendecessorie	~ .	
Pos. Name: Main bar Quantity: 1	Pos. Name: Bolt 8,8 B Ouantity: 1 Dim. : M12x70mm	Pos. 12 Dim.: Ø 10,5 mm
	Pos. Name: Bolt 8,8 B ouantity: 4 Dim.: M10x35mm	Pos. Name: Plain washer auantity: 4 Dim.: \$\ \phi\$ 5,3 mm
Pos. 2 Name: Tow ball Quantity: 1	Pos. Name: Bolt 8,8 B ouantity: 2 Dim.: M5x60mm	Pos. 14 Name: Spring washer ouantity: 2 Dim.: Ø 12,2 mm
Pos. 3 Name: Socket plate Quantity: 1	Pos. 9 Name: Nut 8 B Ouantity: 2 Dim. : M12	Pos. Name: Spring washer 15 ouantity: 4 Dim.: Ø 10,2 mm
Pos. Name: Distance sleeve 4 Ouantity: 2 Dim. : Ø15x2mm L=41mm	Pos. Name: Nut 8 B Ouantity: 2 Dim.: M5	Pos. Name: Washer Quantity: 4 Dim.: Ø32xØ12x3mm
Pos. Name: Bolt 8,8 B Quantity: 1 Dim. : M12x75mm	Pos. Name: Plain washer auantity: 2 Dim.: Ø 13 mm	Pos. 17 Name: Ball cover ouantity: 1



PPUH AUTO-HAK S.J.

Produkcja Zaczepów Kulowych Henryk & Zbigniew Nejman 76-200 SŁUPSK ul. Słoneczna 16K tel/fax (059) 8-414-414; 8-414-413 E-mail: office@autohak.com.pl www.autohak.com.pl

Towing hitch (without electrical set)

Class: A50-X Cat. no. M51

Designed for:

Manufacturer: MAZDA

Model: series 5 Type: 5 doors, VAN

produced since 2005 till 02.2008

Technical data: **D**-value: **9,3 kN**

maximum trailer weight: 1600 kg maximum vertical cup load: 75 kg

Approval number according to Directive 94/20/EC: e20*94/20*0226*00

Foreword

This towing hitch is designed according to rules of safety traffic regulations. The towing hitch is a safety component and can be install only by qualified personnel. Any alteration or conversion of the towing hitch is prohibited and would lead to cancellation of design certification. Remove insulating compound and underseal from vehicle (if present) in the area of the matting surfaces of the towing hitch.

The vehicle manufacturer's specifications regarding trailer load and max. vertical cup load are decisive for driving whereat values for the towing hitch cannot be exceeded.

D-value formula:

$$\frac{\text{Max trailer weight [kg]} \quad \text{x} \quad \text{Max vehicle weight [kg]}}{\text{Max trailer weight [kg]} + \quad \text{Max vehicle weight [kg]}} \text{x} \quad \frac{9,81}{1000} = \quad D \text{ [kN]}$$



ahkupplungen.de